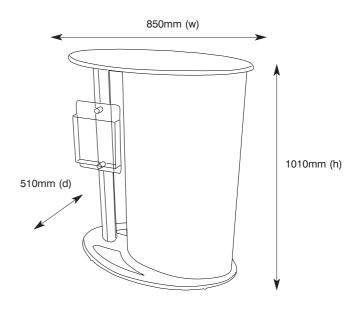


Saturn is a stylish workstation or greeting counter constructed from MDF with high quality finish thermoformed laminated tops.

features & benefits

- · Acrylic literature holder included
- Constructed from composite materials and flexible MDF tambour
- Flat packed, easy to transport and quick to assemble
- Allen keys supplied
- Load bearing up to 75kgs
- Tops are available in Birch, Black or Silver thermoformed finishes
- Choice of Luxury Foam Backed Loop Nylon, Front Runner or Prelude fabric wrap colours
- Beech and Aluminium tambour wraps also available





hardware specifications	wrap specifications	additional info
Overall size (h) x (w) x (d): 1010mm x 850mm x 510mm Weight: 11kg	Tambour Wrap dimensions (h) x (w): 970mm x 1370mm If applying a graphic to the wrap, an allowance should be made to its size to accommodate material type, thickness etc.	Recommended accessories: LN501 - Acrylic Literature Holder Optional extra cost accessories: Cable management port Recommended carry bag: AB112A

Assembly Instructions

Saturn assembly




Kit includes: Top, base, wrap, Linear post, acrylic literature holder, stand-offs, screws, allen key.



Take the base and insert a screw through the underside, through the hole, feeding it into the bottom of the Linear post.



Screw into position securely.



Take the wrap and attach to the hook and loop strip on the base.




Lower the top into the wrap and secure agains the hook and loop strip.



Once top is in place, secure to the Linear post by inserting the 2nd screw through the hole into the post, and fastening in securely.



To fasten the literature holder, insert screw in one stand-off. Remove the stand off top.



Place a washer either side of the literature holder and then secure into place with standoff top (screw in).



Repeat steps 6 and 7 with the 2nd stand-off for the bottom of the literature holder.

